# NIGHT PHOTOGRAPHY



JESSE LEVINSON
CS178
APRIL 28, 2011

#### NIGHT PHOTOGRAPHY

- Why is it hard?
  - Not much light
  - Huge dynamic range
  - Framing is difficult
  - Not obvious how photo will look




Canon 1DsII, 180mm f/4, 4s, ISO 100



Canon 10D, 200mm f/6, 2s, ISO 200



Canon 1DsII, 12mm f/5.6, 1/8s, ISO 800



Canon 1DsII, 100mm f/8, 15s, ISO 100



Canon 10D, 63mm f/7, 1s, ISO 100



Canon 1DsII, 24mm f/6, 3s, ISO 1600



Canon 5DII, 24mm f/6.3, 2s, ISO 200



Canon 5DII, 35mm f/8, 30s, ISO 100




Canon 5DII, 300mm f/2.8, 1/2s, ISO 400



Canon 5DII, 300mm f/2.8, 2s, ISO 200, 10 image panorama

## EARLY MORNING




Canon 10D, 70mm f/6.5, ISO 400, 7 min

## EARLY MORNING




Canon 10D, 70mm f/6.5, 45s, ISO 100



Canon 10D, 35mm f/5.5, 30s, ISO 200



Canon 1DsII, 15mm f/4, 2 min, ISO 800



Canon 10D, 28mm f/6, 8 min, ISO 100



Canon 10D, 28mm f/4, 3 min, ISO 100, 4 image pano



Canon 5DII, 50mm f/3, 6 min, ISO 400



Canon 5DII, 50mm f/2.6, 13s, ISO 1600 + ACR boost



Canon 5DII, 24mm f/5.6, 12 min, ISO 100



Canon 5DII, 100mm f/2.8, 3s, ISO 400




Canon 5DII, 100mm f/4, 30s, ISO 400



Canon 5DII, 100mm f/2.8, 30s, ISO 400, 2x focus stack



Canon 5DII, 100mm f/2.8, 30s, ISO 800



Canon 5DII, 50mm f/5.6, 30s, ISO 400

#### **ASTROPHOTOGRAPHY**

- Capturing images of the sky
- There are amazing things out there!
- Good targets: star clusters, nebulas, galaxies
- Requires tripod and bulb mode

#### CHALLENGES

- Extremely dark, hard to focus, cold...
- Want to track the earth's rotation
- Small objects require big lens/telescope
- Worry about all kinds of image noise
- Light pollution! Clouds! Atmosphere!

#### TRACKING

- Earth rotates 360 degrees in 24 hours
- Equatorial Mount compensates for this
- Anywhere from \$100 to \$1,000,000
- Rule of thumb: without tracking, trails are visible at 1000sec / focal length

#### DIFFERENT SCALES

Some objects are tiny:

~10,000mm



• Some objects are bigger:

~1,000mm



• Some "objects" are huge:



~25mm

#### IMAGE STACKING

- Averaging multiple images reduces read and shot noise
- Dark frame subtraction reduces dark current noise (essential!)
- Alignment sometimes necessary
  - Can be done by hand or automatically

#### POST PROCESSING

- Need to transform a histogram where almost everything is near-back to a pleasing image
- Can use Levels / Curves in Photoshop
- I wrote a program to do this automatically

#### MY PROGRAM

- Bucket sort pixels by brightness
- Separately for each color channel
- Generate output image with desired histogram
- Monotonic transformation



Winter Milky Way from Sea Level, Hawaii Canon 5DII, 1 image with Zeiss 21/2.8 at f/4, 6 min




Winter Milky Way from Sea Level, Hawaii Canon 5DII, 10 images with Zeiss 21/2.8 at f/4, 6 min each

## ANDROMEDA: SINGLE IMAGE



Canon XTi, 500mm f/2.8, 1 image at 3 minutes

#### ANDROMEDA: AUTO LEVELS



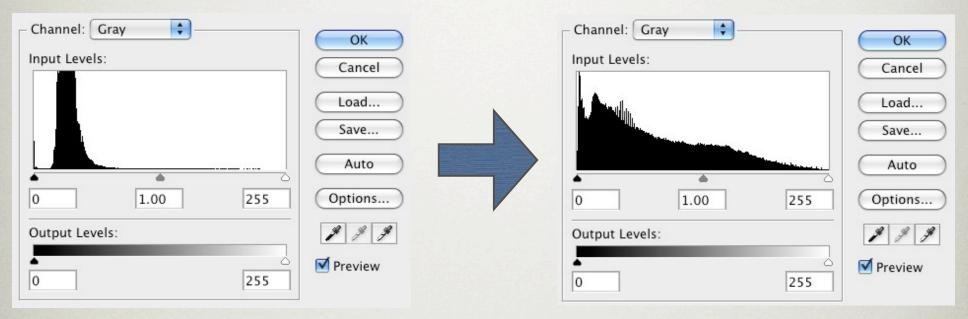
Canon XTi, 500mm f/2.8, 1 image at 3 minutes

# ANDROMEDA: STACK, PROCESS



Canon XTi, 500mm f/2.8, 60 images at 3 minutes each

## HISTOGRAM COMPARISON



Original

Final

# HORSEHEAD NEBULA



#### PANORAMAS!

- You can stack, but probably don't need to
- Alignment can be hard



Milky Way from Mauna Kea Summit, 14,000 feet Canon 1Ds, 4 images with 85/1.2L at f/2.5, 5 min each